

Discretionary Managed Portfolio Service

Cautious Model

September 2022

Key information

Model details

Launch date

Minimum initial investment

Rebalancing strategy (minimum)

Currency

Annual management charge

Ongoing charges figure ('OCF')

Annual yield (current)

1 January 2006

£ 1,000

Quarterly

£ GBP

0.50%*

0.51%

1.87%

*Not including platform fees Source: FE Analytics as at 30.09.22.

Investment update - September

The market sell-off in August continued September, driven by persistent high inflation, hawkish from central banks and downward rhetoric expectations for economic growth. It was a particularly tumultuous month in the UK. The government's 'minibudget', which set out plans for a larger-than-expected fiscal package and further substantial government borrowing, caused a spike in gilt yields and a dramatic fall in sterling to an historic low of \$1.03. Intervention by the Bank of England, who purchased longer-dated issues in an attempt to stabilise bond prices, led to a modest recovery in gilts by the month's end. The continued hawkish backdrop pushed bond yields significantly higher and prices lower. Both the US Federal Reserve and European Central Bank increased rates by a further 75 bps in September. On a potentially more positive note, the resilience of corporate earnings may suggest that equity markets have priced in much of the bad news. The same can potentially be said of some areas of the fixed interest markets if inflationary pressures are indeed set to recede. As such, no changes were made during the month as we maintain our commitment to equities, which have historically provided the best defence against inflation. The strategy remains at the upper end of its corresponding Dynamic Planner risk profile. At some point the coast may become clearer for fixed interest markets but volatility currently remains extremely high. Until then, allocations to highly liquid 'alternative' investment funds, which exhibit low levels of volatility and function as an effective risk management tool, are being maintained.

Discretionary Managed Portfolio Service

The service consists of six actively managed investment models, offering lower cost access to our discretionary fund management capabilities, through the combination of active and passive collective investments. The service provides a solution that, when cost considerations are paramount, does not compromise on quality. Investment models are monitored by our central Investment Committee to ensure consistency of performance from one portfolio to another.

Investment objective

To assist investors looking to preserve their capital in real (inflation-adjusted) terms over the medium to longer term but who feel comfortable with some moderate fluctuation in values.

Risk profile

The model is managed in accordance with Dynamic Planner risk profile 4 (Lowest Medium), with the model's expected volatility targeted to stay within the assigned Dynamic Planner risk profile's boundaries.

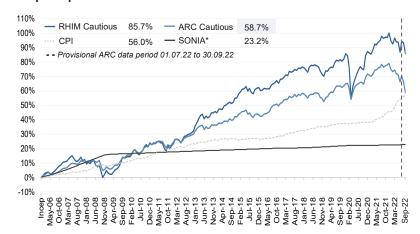
Discrete performance

	YTD	2021	2020	2019	2018	2017
RHIM Cautious	-7.2%	6.8%	0.8%	9.2%	-3.6%	5.1%
ARC Cautious PCI	-11.4%	4.2%	4.2%	8.1%	-3.6%	4.5%
SONIA*	0.6%	0.1%	0.2%	0.7%	0.6%	0.3%
CPI	7.0%	5.4%	0.7%	1.3%	2.1%	2.9%

Cumulative performance

	1yr	3yr	5yr	10yr
RHIM Cautious	-5.4%	2.3%	6.6%	42.9%

Inception performance



Annualised performance since inception

	псериоп
RHIM Cautious	3.8%
ARC Cautious PCI	2.7%
SONIA*	1.2%
CPI	2.8%

*Sterling Overnight Index Average.

Source: FE Analytics and Morningstar as at 30.09.22. Inception from 01.01.06.
RHIM performance is net of fund charges, but does not include RHIM discretionary management fees, nor fees that may be incurred through your financial adviser. Highlighted ARC PCI figure is provisional.

Past performance is not a guide to future results. See full risk warning overleaf.

Incention



About Richmond House

We launched our discretionary management service in 2006, and have navigated the portfolios through good times and bad. We're proud to say that we've protected our clients' capital and today we have around £200 million of funds under management.

We focus on both actively managed funds and lower cost passive funds where appropriate, taking a sensible approach and always maintaining our awareness of downside risks. Adopting a global view, we continually identify where the risks and opportunities lie.

We offer a range of model portfolios, and the discretionary powers of our specialist team allow us to make alterations to these quickly and efficiently. Each portfolio typically holds between 25 and 30 funds selected from the whole of the market, ensuring diversification across asset classes, countries and sectors

We conduct our own fund research using specialist tools such as Morningstar, but we also take the opportunity to meet fund managers regularly face-to-face to ensure each fund continues to meet its objectives and remains appropriate to our clients' needs.

Contact Richmond House

For further information on this model please contact us:

t: 0333 241 3350

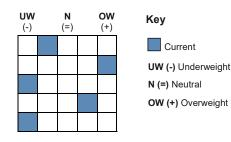
e: info@richmondhouseim.co.uk

Premier House Argyle Way Stevenage Hertfordshire SG1 2AD

Headline asset allocation and positioning

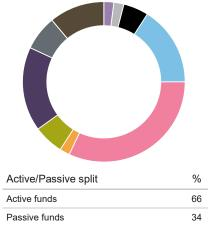
Summary of current Investment Committee positioning

Fixed interest
Equities
Property
Alternative investments
Cash



- The strategies remain at the upper end of their corresponding Dynamic Planner risk profiles with good exposure to those parts of the world less likely to be exposed to the economic fall-out from war in Ukraine.
- We have reduced or removed entirely our exposure to Europe and increased our allocation to Asia-Pacific ex Japan, where fundamentals and valuations look fairly attractive, and policy is more supportive for risk assets.
- In our lower risk strategies, we continue to favour inflation-linked bond funds, actively managed strategic bond funds and 'market neutral' alternative investments, which continue to act as good portfolio stabilisers, diversifiers of risk and sources of return.
- Cash exposure remains low and there continues to be focus on high levels of liquidity in everything that we own.

Model asset allocation



Sector	%
Cash	2
UK fixed interest	2
International fixed interest	5
Strategic bonds	16
Alternatives	32
UK equity income	2
UK equity growth	6
US equity	17
Asia-Pacific ex Japan equity	7
Thematic and global equity	11

Top 10 holdings

Holding	%	Holding	%
Artemis Target Return Bond	7	Janus Henderson Absolute Return	6
FTF ClearBridge Global Infrastructure Inc.	7	Janus Henderson Strategic Bond	6
HSBC American Index	7	TwentyFour Absolute Return Credit	6
TM Tellworth UK Select	7	Vanguard US Equity Index	6
BlackRock Absolute Return Bond	6	BNY Mellon Global Dynamic Bond	5

As at 30.09.22

This document is issued and approved by Richmond House Investment Management Limited.

Past performance should not be seen as an indication of future performance. The price of shares/units and income from them may fall as well as rise and is not guaranteed. The models used are typical of portfolios managed by Richmond House Investment Management. Your actual portfolio may differ depending on your individual circumstances. Please note that the calculated OCF from FE Analytics may vary from that stated by your chosen platform provider.

Richmond House Investment Management Limited (No 114563) is authorised and regulated by the Financial Conduct Authority Registered in England at Premier House, Argyle Way, Stevenage, Herts, SG1 2AD. Tel 0333 2413350.