

Discretionary Managed Portfolio Service Blended Model

January 2023

Key information

Model details

Launch date 1 January 2006

Minimum initial investment £1,000

Rebalancing strategy (minimum) Quarterly

Currency £ GBP

Annual management charge 0.50%*

Ongoing charges figure ('OCF') 0.51%

Annual yield (current) 2.09%

*Not including platform fees Source: FE Analytics as at 31.01.23.

Investment update - January

2023 has begun brightly for investors with developed market equities rising nearly 5% in January. Market sentiment was buoyed by further evidence that inflation is falling in key regions and the consequent hope that central banks may soon be able to end their cycle of rate hikes. Indeed, inflation in the US fell in January, driven primarily by lower energy and food prices. In the eurozone inflation also receded, while economic data indicated that the region had narrowly avoided recession in Q4. Concerns over the energy supply crisis in Europe alleviated further due to government support and falling gas prices. The UK market also produced a strong return. CPI fell modestly although the expectation of the UK facing 'higher for longer' inflation than most of the developed world remains as strong wage growth appears to be putting pressure on the services sector in particular; recession fears also persist. We have been well positioned to capture the strong returns from equity markets in January as the strategy remains towards the upper end of its corresponding Dynamic Planner risk profile. We have high conviction in terms of our equity positioning and are targeting areas of relative economic and corporate strength, which includes the US and Asian markets as well as sectors such as infrastructure and sustainable energy. We have also benefitted from the recovery in fixed income markets and as opportunities arise, we may look to add further to our fixed income exposure by potentially reducing our alternatives allocation.

Discretionary Managed Portfolio Service

The service consists of six actively managed investment models, offering lower cost access to our discretionary fund management capabilities, through the combination of active and passive collective investments. The service provides a solution that, when cost considerations are paramount, does not compromise on quality. Investment models are monitored by our central Investment Committee to ensure consistency of performance from one portfolio to another.

Investment objective

To build capital in real (inflation-adjusted) terms over the medium to longer term. Investors should expect reasonable correlation to stock market behaviour and rewards, including quite sharp fluctuations in values, but also some protection in times of market weakness.

Risk profile

The model is managed in accordance with Dynamic Planner risk profile 5 (Low Medium), with the model's expected volatility targeted to stay within the assigned Dynamic Planner risk profile's boundaries.

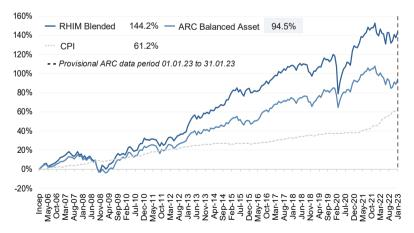
Discrete performance

	YTD	2022	2021	2020	2019	2018
RHIM Blended	2.9%	-6.0%	10.2%	4.1%	11.4%	-5.2%
ARC Balanced Asset PCI	3.0%	-9.1%	7.6%	4.3%	11.7%	-5.1%
CPI	-	10.5%	5.4%	0.7%	1.3%	2.1%

Cumulative performance

	ryr	Syl	Эуг	TOYI
RHIM Blended	0.8%	12.0%	16.9%	68.4%

Inception performance



Annualised performance since inception

	inception
RHIM Blended	5.4%
ARC Balanced Asset PCI	4.0%
CPI	2.8%

Source: FE Analytics and Morningstar as at 31.01.23. Inception from 01.01.06. RHIM performance is net of fund charges, but does not include RHIM discretionary management fees, nor fees that may be incurred through your financial adviser. Highlighted ARC PCI figure is provisional.

Past performance is not a guide to future results. See full risk warning overleaf.



About Richmond House

We launched our discretionary management service in 2006, and have navigated the portfolios through good times and bad. We're proud to say that we've protected our clients' capital and today we have around £200 million of funds under management.

We focus on both actively managed funds and lower cost passive funds where appropriate, taking a sensible approach and always maintaining our awareness of downside risks. Adopting a global view, we continually identify where the risks and opportunities lie.

We offer a range of model portfolios, and the discretionary powers of our specialist team allow us to make alterations to these quickly and efficiently. Each portfolio typically holds between 25 and 30 funds selected from the whole of the market, ensuring diversification across asset classes, countries and sectors.

We conduct our own fund research using specialist tools such as Morningstar, but we also take the opportunity to meet fund managers regularly face-to-face to ensure each fund continues to meet its objectives and remains appropriate to our clients' needs.

Contact Richmond House

For further information on this model please contact us:

t: 0333 241 3350

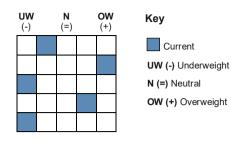
e: info@richmondhouseim.co.uk

Premier House Argyle Way Stevenage Hertfordshire SG1 2AD

Headline asset allocation and positioning

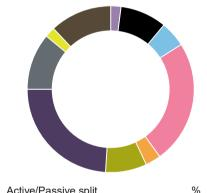
Summary of current Investment Committee positioning

Fixed interest
Equities
Property
Alternative investments
Cash



- The strategies remain at the upper end of their corresponding Dynamic Planner risk profiles with good exposure to those parts of the world less likely to be exposed to the economic fall-out from war in Ukraine.
- We have reduced or removed entirely our exposure to Europe and increased our allocation to Asia-Pacific ex Japan, where fundamentals and valuations look fairly attractive, and policy is more supportive for risk assets.
- In our lower risk strategies, we continue to allocate to inflation-linked bond funds, actively managed strategic bond funds and 'market neutral' alternative investments, which continue to act as good portfolio stabilisers, diversifiers of risk and sources of return.
- Cash exposure remains low and there continues to be focus on high levels of liquidity in everything that we own.

Model asset allocation



Cash	2
International fixed interest	9
Strategic bonds	5
Alternatives	24
UK equity income	3
UK equity growth	8
US equity	24
Asia-Pacific ex Japan equity	11
Japanese equity	2
Thematic and global equity	12

%

Sector

Active/Passive split	%
Active funds	61
Passive funds	39

Top 10 holdings

Holding	%	Holding	%
FTF ClearBridge Global Infrastructure Inc.	7	Fidelity UK Index	5
HSBC American Index	7	HSBC Pacific Index	5
TM Tellworth UK Select	6	Premier Miton US Opportunities	5
Vanguard US Equity Index	6	Janus Henderson Absolute Return	5
Artemis Target Return Bond	5	Janus Henderson Strategic Bond	5

As at 31.01.23

This document is issued and approved by Richmond House Investment Management Limited.

Past performance should not be seen as an indication of future performance. The price of shares/units and income from them may fall as well as rise and is not guaranteed. The models used are typical of portfolios managed by Richmond House Investment Management. Your actual portfolio may differ depending on your individual circumstances. Please note that the calculated OCF from FE Analytics may vary from that stated by your chosen platform provider.

Richmond House Investment Management Limited (No 114563) is authorised and regulated by the Financial Conduct Authority Registered in England at Premier House, Argyle Way, Stevenage, Herts, SG1 2AD. Tel 0333 2413350.