

Discretionary Managed Portfolio Service Blended Model

August 2023

Key information

Model details

Launch date 1 January 2006

Minimum initial investment £1,000

Rebalancing strategy (minimum) Quarterly

Currency £ GBP

Annual management charge 0.50%*

Ongoing charges figure ('OCF') 0.49%

Annual yield (current) 2.64%

*Not including platform fees Source: FE Analytics as at 31.08.23

Investment update - August

It continues to be a volatile period for markets as they remain preoccupied with the inflation and interest rate outlook. Retail sales in the US came in well above expectations, unemployment fell, and figures showed that global wage growth is moderating less quickly than central banks would like. Not for the first time, markets have fallen on the back of generally positive economic news. Emerging markets were considerably weaker than their developed counterparts over August with much of this underperformance being driven by disappointing newsflow from China where the deflationary environment continues to put pressure on retail sales and business investment. Bond yields rose over the month (meaning values fell). Market expectations are for interest rates in the US to start to come down in 2024 with potentially one further rate hike this year. Evidence points to the 'higher for longer' interest thesis in the eurozone and UK. Uncertainties remain regarding the economic outlook and the path of inflation and interest rates however we are maintaining our exposure to equities with the strategy remaining at the upper end of its corresponding Dynamic Planner risk profile. We have, however, trimmed our commitment to the US market and some thematic funds in favour of a small re-entry to Europe and an increase to Japan. European equity markets have shown more resilience than anticipated to tough economic conditions and a valuation gap relative to the US is increasingly hard to ignore. Japan is finally showing signs that it can escape from its deflationary malaise of the past few decades. We also see opportunities in fixed income at current yields, and in investment grade corporate bonds in particular. While we do see attractive opportunities across asset classes our alternative investments still have an important role to play in providing low risk and uncorrelated returns

Discretionary Managed Portfolio Service

The service consists of six actively managed investment models, offering lower cost access to our discretionary fund management capabilities, through the combination of active and passive collective investments. The service provides a solution that, when cost considerations are paramount, does not compromise on quality. Investment models are monitored by our central Investment Committee to ensure consistency of performance from one portfolio to another.

Investment objective

To build capital in real (inflation-adjusted) terms over the medium to longer term. Investors should expect reasonable correlation to stock market behaviour and rewards, including quite sharp fluctuations in values, but also some protection in times of market weakness.

Risk profile

The model is managed in accordance with Dynamic Planner risk profile 5 (Low Medium), with the model's expected volatility targeted to stay within the assigned Dynamic Planner risk profile's boundaries.

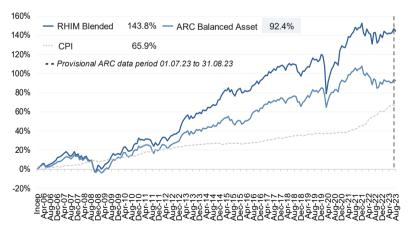
Discrete performance

	YTD	2022	2021	2020	2019	2018
RHIM Blended	2.8%	-6.0%	10.2%	4.1%	11.4%	-5.2%
ARC Balanced Asset PCI	1.9%	-9.1%	7.6%	4.3%	11.7%	-5.1%
CPI	2.9%	10.5%	5.4%	0.7%	1.3%	2.1%

Cumulative performance

	ryr	3yı	Эyi	TUYI	
RHIM Blended	0.5%	14.9%	16.3%	59.2%	

Inception performance



Annualised performance since inception

	Inception
RHIM Blended	5.2%
ARC Balanced Asset PCI	3.8%
CPI	2.9%

Source: FE Analytics and Morningstar as at 31.08.23. Inception from 01.01.06. RHIM performance is net of fund charges, but does not include RHIM discretionary management fees, nor fees that may be incurred through your financial adviser. Highlighted ARC PCI figure is provisional.

Past performance is not a guide to future results. See full risk warning overleaf.



About Richmond House

We launched our discretionary management service in 2006, and have navigated the portfolios through good times and bad. We're proud to say that we've protected our clients' capital and today we have around £200 million of funds under management.

We focus on both actively managed funds and lower cost passive funds where appropriate, taking a sensible approach and always maintaining our awareness of downside risks. Adopting a global view, we continually identify where the risks and opportunities lie.

We offer a range of model portfolios, and the discretionary powers of our specialist team allow us to make alterations to these quickly and efficiently. Each portfolio typically holds between 25 and 30 funds selected from the whole of the market, ensuring diversification across asset classes, countries and sectors

We conduct our own fund research using specialist tools such as Morningstar, but we also take the opportunity to meet fund managers regularly face-to-face to ensure each fund continues to meet its objectives and remains appropriate to our clients' needs.

Contact Richmond House

For further information on this model please contact us:

t: 0333 241 3350

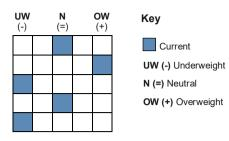
e: info@richmondhouseim.co.uk

Premier House Argyle Way Stevenage Hertfordshire SG1 2AD

Headline asset allocation and positioning

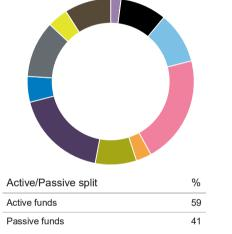
Summary of current Investment Committee positioning

Fixed interest
Equities
Property
Alternative investments
Cash



- The strategies remain at the upper end of their corresponding Dynamic Planner risk profiles as we remain broadly optimistic about the economic outlook for the second half of 2024.
- We have trimmed our commitment to the US market and some thematic funds in favour of exposure to Europe and an increased allocation to Japan (excluding Strategic) where opportunities have arisen.
- In our lower risk strategies, we continue to allocate to inflation-linked bond funds, actively managed strategic bond funds and 'market neutral' alternative investments, which continue to act as good portfolio stabilisers, diversifiers of risk and sources of return.
- Cash exposure remains low and there continues to be focus on high levels of liquidity in everything that we own.

Model asset allocation





Top 10 holdings

Holding	%	Holding	%
HSBC American Index	6	HSBC Pacific Index	5
TM Tellworth UK Select	6	Janus Henderson Absolute Return	5
Artemis Target Return Bond	5	Janus Henderson Strategic Bond	5
Fidelity UK Index	5	Schroder Strategic Credit	5
FTF ClearBridge Global Infrastructure Inc.	5	Vanguard US Equity Index	5

As at 31.08.23

This document is issued and approved by Richmond House Investment Management Limited.

Past performance should not be seen as an indication of future performance. The price of shares/units and income from them may fall as well as rise and is not guaranteed. The models used are typical of portfolios managed by Richmond House Investment Management. Your actual portfolio may differ depending on your individual circumstances. Please note that the calculated OCF from FE Analytics may vary from that stated by your chosen platform provider.

Richmond House Investment Management Limited (No 114563) is authorised and regulated by the Financial Conduct Authority Registered in England at Premier House, Argyle Way, Stevenage, Herts, SG1 2AD. Tel 0333 2413350.