

Discretionary Managed Portfolio Service

Cautious Model

August 2023

Key information

Model details

Launch date

Minimum initial investment

Rebalancing strategy (minimum)

Currency

Annual management charge

Ongoing charges figure ('OCF')

Annual yield (current)

1 January 2006

£ 1,000

Quarterly

Curarterly

5 GBP

0.50%*

0.48%

2.80%

*Not including platform fees Source: FE Analytics as at 31.08.23

Investment update - August

It continues to be a volatile period for markets as they remain preoccupied with the inflation and interest rate outlook. Retail sales in the US came in well above expectations, unemployment fell, and figures showed that global wage growth is moderating less quickly than central banks would like. Not for the first time, markets have fallen on the back of generally positive economic news. Emerging markets were considerably weaker than their developed counterparts over August with much of this underperformance being driven by disappointing newsflow from China where the deflationary environment continues to put pressure on retail sales and business investment. Bond yields rose over the month (meaning values fell). Market expectations are for interest rates in the US to start to come down in 2024 with potentially one further rate hike this year. Evidence points to the 'higher for longer' interest thesis in the eurozone and UK. Uncertainties remain regarding the economic outlook and the path of inflation and interest rates however we are maintaining our exposure to equities with the strategy remaining at the upper end of its corresponding Dynamic Planner risk profile. We have, however, trimmed our commitment to the US market and some thematic funds in favour of a small re-entry to Europe and an increase to Japan. European equity markets have shown more resilience than anticipated to tough economic conditions and a valuation gap relative to the US is increasingly hard to ignore. Japan is finally showing signs that it can escape from its deflationary malaise of the past few decades. We also see opportunities in fixed income at current yields, and in investment grade corporate bonds in particular. While we do see attractive opportunities across asset classes our alternative investments still have an important role to play in providing low risk and uncorrelated returns

Discretionary Managed Portfolio Service

The service consists of six actively managed investment models, offering lower cost access to our discretionary fund management capabilities, through the combination of active and passive collective investments. The service provides a solution that, when cost considerations are paramount, does not compromise on quality. Investment models are monitored by our central Investment Committee to ensure consistency of performance from one portfolio to another.

Investment objective

To assist investors looking to preserve their capital in real (inflation-adjusted) terms over the medium to longer term but who feel comfortable with some moderate fluctuation in values.

Risk profile

The model is managed in accordance with Dynamic Planner risk profile 4 (Lowest Medium), with the model's expected volatility targeted to stay within the assigned Dynamic Planner risk profile's boundaries.

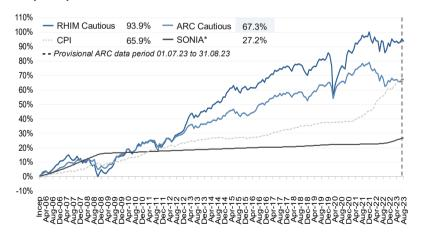
Discrete performance

	YTD	2022	2021	2020	2019	2018
RHIM Cautious	1.9%	-4.9%	6.8%	0.8%	9.2%	-3.6%
ARC Cautious PCI	1.1%	-7.6%	4.2%	4.2%	8.1%	-3.6%
SONIA*	2.7%	1.1%	0.1%	0.2%	0.7%	0.6%
CPI	2.9%	10.5%	5.4%	0.7%	1.3%	2.1%

Cumulative performance

	1yr	3yr	5yr	10yr
RHIM Cautious	0.2%	9.7%	9.3%	37.2%

Inception performance



Annualised performance since inception

RHIM Cautious	3.8%
ARC Cautious PCI	3.0%
SONIA*	1.4%
CPI	2.9%

*Sterling Overnight Index Average.
Source: FE Analytics and Morningstar as at 31.08.23. Inception from 01.01.06.

Inception



About Richmond House

We launched our discretionary management service in 2006, and have navigated the portfolios through good times and bad. We're proud to say that we've protected our clients' capital and today we have around £200 million of funds under management.

We focus on both actively managed funds and lower cost passive funds where appropriate, taking a sensible approach and always maintaining our awareness of downside risks. Adopting a global view, we continually identify where the risks and opportunities lie.

We offer a range of model portfolios, and the discretionary powers of our specialist team allow us to make alterations to these quickly and efficiently. Each portfolio typically holds between 25 and 30 funds selected from the whole of the market, ensuring diversification across asset classes, countries and sectors

We conduct our own fund research using specialist tools such as Morningstar, but we also take the opportunity to meet fund managers regularly face-to-face to ensure each fund continues to meet its objectives and remains appropriate to our clients' needs.

Contact Richmond House

For further information on this model please contact us:

t: 0333 241 3350

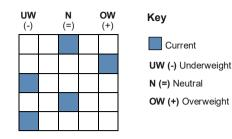
e: info@richmondhouseim.co.uk

Premier House Argyle Way Stevenage Hertfordshire SG1 2AD

Headline asset allocation and positioning

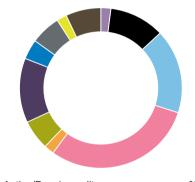
Summary of current Investment Committee positioning

Fixed interest
Equities
Property
Alternative investments
Cash



- The strategies remain at the upper end of their corresponding Dynamic Planner risk profiles as we remain broadly optimistic about the economic outlook for the second half of 2024.
- We have trimmed our commitment to the US market and some thematic funds in favour of exposure to Europe and an increased allocation to Japan (excluding Strategic) where opportunities have arisen.
- In our lower risk strategies, we continue to allocate to inflation-linked bond funds, actively managed strategic bond funds and 'market neutral' alternative investments, which continue to act as good portfolio stabilisers, diversifiers of risk and sources of return.
- Cash exposure remains low and there continues to be focus on high levels of liquidity in everything that we own.

Model asset allocation



Cash	2
International fixed interest	11
Strategic bonds	17
Alternatives	30
UK equity income	2
UK equity growth	6
US equity	13
European equity	4
Asia-Pacific ex Japan equity	6
Japanese equity	2
Thematic and global equity	7

Sector

Active/Passive split	%
Active funds	64
Passive funds	36

Top 10 holdings

Holding	%	Holding	%
Artemis Target Return Bond	8	TwentyFour Absolute Return Credit	6
Fidelity Strategic Bond	6	BlackRock Absolute Return Bond	5
HSBC American Index	6	FTF ClearBridge Global Infrastructure Inc.	5
Janus Henderson Absolute Return	6	Schroder Strategic Credit	5
Janus Henderson Strategic Bond	6	TM Tellworth UK Select	5

As at 31.08.23

%

This document is issued and approved by Richmond House Investment Management Limited.

Past performance should not be seen as an indication of future performance. The price of shares/units and income from them may fall as well as rise and is not guaranteed. The models used are typical of portfolios managed by Richmond House Investment Management. Your actual portfolio may differ depending on your individual circumstances. Please note that the calculated OCF from FE Analytics may vary from that stated by your chosen platform provider.

Richmond House Investment Management Limited (No 114563) is authorised and regulated by the Financial Conduct Authority Registered in England at Premier House, Argyle Way, Stevenage, Herts, SG1 2AD. Tel 0333 2413350.